



Progression in Calculations Multiplication



LISTERDALE

Progression in Multiplication

EYFS

Recognise and make equal groups.

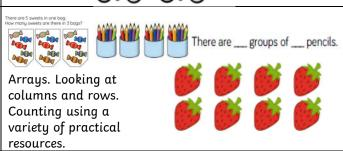
Group objects in different contexts. Doubling to 10verbally recall facts, understand that doubling is 'twice as many.' Begin to find patterns in the number system on a 100 square.



Year 1

Solve one-step problems involving multiplication, by calculating the answer using concrete objects, pictorial representations and arrays with the support of the

Recall and use doubles of all numbers to 10.



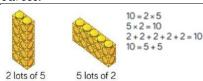
Year 2

Recall and use multiplication facts for the 2, 5 and 10 multiplication tables, including recognising odd and even number.

Understand multiplication as repeated addition. Show that multiplication of two numbers can be done in any order (commutative).

Derive and use doubles of simple two-digit numbers (numbers in which the ones total less than 10). Calculate mathematical statements for multiplication (using repeated addition) within the multiplication tables and write them using the multiplication (x), and equals (=) signs

Solve problems involving multiplication, using materials, arrays, repeated addition, mental methods, and multiplication facts, including problems in contexts

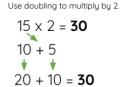


Multiplication is commutative



Missing numbers need to be placed in all possible places.

7 x 2 = ►	► = 2 x 7
7 x ► = 14	14 = ► x 7
► x 2 = 14	14 = 2 x ►
□ v ▶ = 14	14 - ▶ v □



Year 3

Recall and use multiplication and division facts for the 3, 4 and 8 multiplication tables.

Choose an appropriate strategy to solve a calculation based upon the numbers involved.

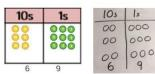
Derive and use doubles of all numbers to 100. Derive and use doubles of all multiples of 50 to 500. Write and calculate mathematical statements for multiplication using the multiplication tables that they know, including for two-digit numbers times one-digit numbers, using mental method and progressing to more formal written methods.

Use estimation to check answers to calculations. Solve problems, including missing number problems, involving multiplication, including positive integer scaling problems and correspondence problems in which n objects are connected to m objects.

Practically and pictorially, partitioning into tens and ones.

000

3 × 23



23 x 3=	
3 x 3 =	9
20 x 3 =	60
	69

2 4

9 6

4

23 69





Year 4

Recall multiplication and division facts for multiplication tables up to 12×12 .

Choose an appropriate strategy to solve a calculation based upon the numbers involved.

Recognise and use factor pairs and commutativity in mental calculations.

Use partitioning to double any number, including decimals to one decimal place.

Use place value, known and derived facts to multiply mentally, including:

- multiplying by 0 and 1
- multiplying together three numbers.

Multiply two-digit and three-digit numbers by a onedigit number using formal written layout.

Use estimation and inverse to check answers to calculations.

Solve problems involving multiplying and adding, including using the distributive law to multiply two digit numbers by one digit, integer scaling problems and harder correspondence problems such as n objects are connected to m objects.

26 x 3

	2	6				
Χ		3				
	1	8	(3	Х	6)	
+	6	0	(3	Х	2	0)
	7	8				ĺ







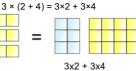
342 × 7 becomes



Distributive Law

Multiplying a number by a group of numbers added together is the same as doing each multiplication separately.





Approximate by rounding first: E.g. 223 x 8 to 200 x 8 = 1600

 72×38 to $70 \times 40 = 2800$

Year 5

cubes.

Choose an appropriate strategy to solve a calculation based upon the numbers involved.

Identify multiples and factors, including finding all factor pairs of a number, and common factors of two numbers.

Know and use the vocabulary of prime numbers, prime factors and composite (nonprime) numbers.

Establish whether a number up to 100 is prime and recall prime numbers up to 19.

Recognise and use square numbers and cube numbers, and the notation for squared (2) and cubed (3). Use partitioning to double any number, including

decimals to two decimal places. Multiply numbers mentally drawing upon known facts. Solve problems involving multiplication including using their knowledge of factors and multiples, squares and

Multiply numbers up to 4 digits by a one- or two-digit number using a formal written method, including long multiplication for two-digit numbers.

Use estimation and inverse to check answers to calculations.

Solve problems involving addition, subtraction, multiplication and division and a combination of these, including understanding the meaning of the equals sign. Solve problems involving multiplication, including scaling by simple fractions and problems involving simple rates

Multiply two multiples of 10 fluently. E.g.

 $30 \times 60 = 1800$

20 x 60 = 1200

Multiply whole numbers and decimals by 10, 100 and 1000 fluently. E.g.

 $23 \times 100 =$

45 x 10 =

 $3.6 \times 100 =$

3.87 x 1000 =

Practically and pictorially:

Thousands	Hundreds	Tens	Ones
<u>-</u>		O	000
-		0 0	000
-		0 0	000



 2741×6 becomes

	2	7	4	1
×				6
1	6	4	4	6
	•	_		

Importance of place holder in Long Multiplication

		2	3					-	_	
×		1	4		×		1	3	2	
		9 1	2	(23×4)	Ĥ		5	2.	-	(132 × 4
	2	3	0	(23×10)		1	3	2		(132 × 10

		3	2	5	0	
×				2	6	
	1	91	53	0	0	(3,250 × 6)
	6	51	0	0	0	(3,250 × 20)
	8	4	5	0	0	



Year 6

Choose an appropriate strategy to solve a calculation based upon the numbers involved.

Identify common factors, common multiples and prime numbers.

Use partitioning to double any number.

Perform mental calculations, including with mixed operations and large numbers.

Multiply multi-digit numbers up to 4 digits by a twodigit whole number using the formal written method of long multiplication.

Multiply one-digit numbers with up to two decimal places by whole numbers.

Use estimation and inverse to check answers to calculations.

Use their knowledge of the order of operations to carry out calculations involving the four operations. Solve problems involving addition, subtraction, multiplication and division.

Multiply one-digit numbers with up to two decimal places by whole numbers Find the product without the decimal point and put the point in the answer afterwards.

5.36 x 8 becomes

536

x_8 $\frac{4288}{24}$

Since, 5.36 had two decimal places when we started, 5.36 × 8 will also have two decimal places in its answer.

Therefore, $5.36 \times 8 = 42.88$

Formal methods

	4	2	6	7
×			3	4

Missing number problems:

		7	4		
X				6	
1	6			6	